

Transport for the North Board - Item 6

Subject: TfN Budget Revision 2 and Year-to-Date Monitoring

Author: Gareth Sutton, Financial Controller

Sponsor: Iain Craven, Finance Director

Meeting Date: Thursday 6 December 2018

1. Executive Summary:

- 1.1 This report provides an update on Transport for the North's financial position after the first six months of financial year 2018/19.
- Taking account of that position, and updated forecasts for the remaining 6 months of the financial year, the report also presents a revised budget for consideration.
- 1.3 This revised budget is known as 'Revision 2' and provides the third iteration of the budget for the year following the adoption of the opening 'base' budget in April, and the 'Revision 1' budget in August.
- 1.4 The budget Revision 2 proposals show forecast expenditure to outturn of £42.15m, compared to an opening budget of £80.03m.
- 1.5 This level of expenditure is £37.88m (47%) below the opening base budget, and £14.38m (25%) behind the Revision 1 budget. The table below sets out a summary of the movement from the beginning of the year:

	Base	Revision 2	Variance	Variance
	£m	£m	£m	%
Northern Powerhouse Rail				
(NPR)	£18.92	16.92	£2.00	11%
Integrated & Smart				
Ticketing	£48.61	13.09	£35.52	73%
Major Roads (Development				
Corridors)	£2.65	2.81	-£0.16	-6%
Operational Areas	£9.86	£9.34	£0.53	5%
	£80.03	£42.15	£37.88	47%

- 1.6 Setting out a brief description of the major movements:
 - a) IST phase 3 reprogramming due to the lengthy approvals process, moving £24.38m into next year's budget;



- b) IST phase 1 hardware procurement delays by the train operators which in addition to savings of c. £2m contribute to a phase wide underspend of £7.90m, again transferred to next year's budget;
- c) Procurement savings in IST phase 2 which have removed the need for £2.01m in-year contingency; and
- d) Savings of £2m on NPR contracting with Network Rail, which has enabled the reallocation of Transport Development Fund grant to HS2 to deliver additional NPR priority activity.
- 1.7 Movements within the IST programme are amplified by the requirement to include 90% contingency on budgeted costs in line with the approved business-cases and industry standards.
- 1.8 Adopting contingency in this manner is prudent, particularly on innovative technology projects. However, its inclusion at these levels does serve to intensify underspends when they do occur.
- 1.9 In this context, £14.63m of re-phased IST programme activity has a budget impact of £33.80m when contingency and irrecoverable VAT is added. We are considering if TfN should adjust the way it budgets and reports on contingency as part of the forthcoming budget process for the new financial year to help mitigate the distorting effect of large contingency which will aid transparency. We will bring proposals forward in February for consideration.
- 1.10 Adopting the proposed revised budget at this stage affords TfN the opportunity to work to a financial budget better aligned to the latest delivery timetables. It also allows us to work with those providing grant funding to ensure grants unused in-year are rolled forward to future periods.
- 1.11 It should be noted that TfN's grant resource is largely restricted to specified activity and is not generally available for redeployment to other priorities when slippage or savings occur.
- However, as part of this budgetary exercise savings of c. £0.24m were identified from within the core grant funded operational areas. As part of the budget Revision 2 proposals, these savings are redeployed in their entirety to support an extension to Transport for the North's response to the summer rail timetabling issues through a budget uplift to the Rail North teams. This uplift will support the Rail North teams in building upon the skills and capacity that were brought in to manage the initial recovery plan activity.
- 1.13 This report is accompanied by two appendices:
 - a) An in-depth analysis of the Revision 2 budget proposals; and
 - b) The Mid-Year Treasury Management Statement.
- 1.14 The Mid-Year Treasury Management Statement sets out TfN's compliance with the Treasury Management Strategy adopted in April



2018. Per the adopted Investment Strategy, cash held in advance of need is deposited with only the most secure of financial institutions on terms that enable TfN to access its cash at short notice. These deposits support TfN's approach to mitigating latent insolvency risk by ensuring the organisation always has ready access to cash.

1.15 As at the reporting date, TfN held £11.93m on deposit in line with the parameters adopted in the strategy. The report at Appendix 2 provides more detail regarding the management of TfN's cash reserves.

2. Recommendation:

- 2.1 Note the proposed full-year Revision 2 budget of £42.15m.
- 2.2 Note the forecast full-year underspend against the base budget of £37.88m.
- 2.3 Note the requirement to carry-forward grant to support slipped activity in the new financial year.
- 2.4 Note that consideration is being given to change how contingency budgets are approved in the new financial year, and the intention to bring forward proposals regarding how TfN manages this through its budgeting process. This will be set out in more detail for the board in the 2019/20 budget paper that will be presented in February for approval.
- 2.5 Note the Mid-Year Treasury Management Statement appended to this paper.

3. Issues:

Summary Position

- 3.1 This summary position is split between:
 - a) TfN's non-programme operational areas;
 - b) TfN's programmes areas;
 - c) Reserve and unapplied grant statements; and,
 - d) TfN's cash flow position.

Operational Areas

- 3.2 Summary financial information for TfN's non-programme operational areas is presented as follows:
 - a) Year to-date expenditure: £3.87m
 - b) Year to-date variance to base budget: £1.28m (underspend)



- c) Forecast full-year expenditure: £9.34m
- d) Forecast full-year variance to base budget: £0.53m (underspend)

Programme Areas

3.3 Summary financial information for TfN's programme areas is presented as follows:

Major Roads Programme (Development Corridors):

- a) Year to-date expenditure: £1.59m
- b) Year to-date variance to base budget: £0.10m (underspend)
- c) Forecast full-year expenditure: £2.81m
- d) Forecast full-year variance to base budget: -£0.16m (representing the absorption of prior-year slippage)

Northern Powerhouse Rail:

- a) Year to-date expenditure: £8.07m
- b) Year to-date variance to base budget: -£0.63m (representing accelerated activity)
- c) Forecast full-year expenditure: £16.92m
- d) Forecast full-year variance to base budget: £2.0m (underspend, with reallocation of resource to HS2)

Integrated and Smart Ticketing:

- a) Year to-date expenditure: £5.22m
- b) Year to-date variance to base budget: £9.52m (underspend)
- c) Forecast full-year expenditure: £13.08m
- d) Forecast full-year variance to base budget: £35.52m (underspend)
- e) The DfT remain apprised of this situation, and grant will be rolled forward for use in future periods

Reserve and Unapplied Grants:

3.4 TfN retains resource to fund its medium-term financial strategy from in-year receipts and brought forward grants. The following table identifies that grant resource remains available to support TfN's activity, and the organisation retains a prudent level of reserves to underpin its financial standing. Balances carried forward represent cash available to use in future periods:

	Bal b/f	Expend.	Received	Required	Bal c/f
Grant &					
Reserves	£m	£m	£m	£m	£m
Core Revenue					
Grant Reserve	£6.16	-£11.75	£5.00	£5.00	£4.41
Grants					
Unapplied	£2.95	-£30.40	£16.01	£13.64	£2.20



£9.11 -£42.15 £21.01 £18.64 £6.61

Cash Flow Position

- 3.5 Over the first six months of the financial year TfN has received grant cash from the Department for Transport, and also Greater Manchester Combined Authority as the former accountable body for TfN's funding.
- 3.6 TfN remains in a strong cash position holding appropriate levels of cash for projected activity. The following table identifies cash movements over the reporting period, and the levels of uncommitted cash held:

	TfN	GMCA	Total
	£m	£m	£m
Opening Cash Position	£0	15.39	15.39
Transfers	£9.45	-£9.45	£0.00
Grants Received	£13.12	£0.00	£13.12
Payments Made	-£10.64	-£5.76	-£16.40
= Closing Cash Position	£11.93	£0.18	£12.11
- Accrued Expenditure	-£6.67	-£0.03	-£6.70
= Net Available Cash	£5.26	£0.15*	£5.41

^{*}to be returned to TfN following the final settlement by GMCA of outstanding amounts incurred on behalf of TfN through its role as TfN's accountable body

5. Options Considered:

- The Revision 2 budget proposed in this paper has been developed with budget holders across the organisation.
- 5.2 An opportunity to amend this proposed budget will be available at the end of Quarter 3 before the close of the financial year.

6. Considerations:

6.1 TfN must operate to a budget throughout the financial year. It is proposed that a new 'Revision 2' budget be adopted at this stage to align to the latest programme delivery timetables.

7. Preferred Option:

- 7.1 This report recommends that the Revision 2 budget proposal be adopted by TfN Board in December 2018.
- 7.2 Continuing to work to the Revision 1 budget would reduce the value of financial monitoring and reporting, as the financial planning would be misaligned to delivery activity.





List of Background Documents

Appendix 1 – Budget Revision 2: In-depth Analysis Appendix 2 – Mid-Year Treasury Management Strategy

Required Considerations

Please confirm using the yes/no options whether or not the following considerations are of relevance to this report.

Equalities:

Age	Yes	No
Disability	Yes	No
Gender Reassignment	Yes	No
Pregnancy and Maternity	Yes	No
Race	Yes	No
Religion or Belief	Yes	No
Sex	Yes	No
Sexual Orientation	Yes	No

Consideration	Comment	Responsible Officer	Director
Equalities	A full impact assessment has not been carried out because it is not required for this report.	Gareth Sutton	Iain Craven

Environment and Sustainability

Yes	No
----------------	----

Consideration	Comment	Responsible Officer	Director
Sustainability / Environment	A full impact assessment has not been carried out because it is not required for this report.	Gareth Sutton	Iain Craven

Legal



Consideration	Comment	Responsible Officer	Director
Legal	The legal implications have been considered and are included in the report.	Gareth Sutton	Iain Craven

Finance

Yes	No
-----	----

Consideration	Comment	Responsible Officer	Director
Finance	The financial implications have been considered and are included in the report.	Gareth Sutton	Iain Craven

Resource

Yes	No
-----	----

Consideration	Comment	Responsible Officer	Director
Resource	The resource implications have been considered and are included in the report.	Gareth Sutton	Iain Craven

<u>Risk</u>

Yes No

Consideration	Comment	Responsible Officer	Director
Risk	A risk assessment has been carried out and the key risks are included in the report.	Gareth Sutton	Iain Craven

Consultation

Yes	No
----------------	----



Consideration	Comment	Responsible Officer	Director
Consultation	A consultation has not been carried out because it is not required for this report.	Gareth Sutton	Iain Craven

Item 6, Appendix 2

Subject: Mid-Year Treasury Management Strategy Update

Author: Gareth Sutton - Financial Controller

Sponsor: Iain Craven – Finance Director

Meeting Date: Thursday 6 December 2018

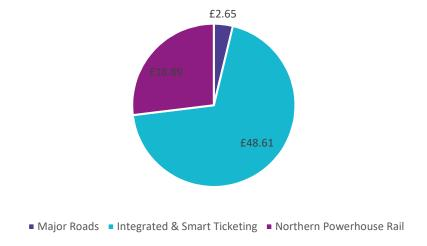
Base Budget Refresh

- 1.1 TfN's opening 'base' budget was developed as part of the annual business planning exercise that concluded in February 2018.
- 1.2 That business planning exercise identified the programmes of activity that TfN would undertake, and the costs of delivering them. The exercise also identified the costs associated with developing and maintaining the organisational infrastructure expected of TfN as a public body.
- 1.3 The business planning exercise led to the adoption of a budget standing at £80.03m for financial year 2018/19.
- 1.4 Recognising the differentiation between delivering discrete programmes and maintaining ongoing activity and basic organisational infrastructure, that budget was further split into two composite portfolios:

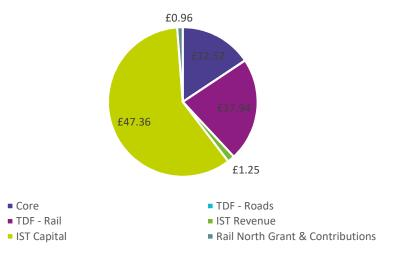
	Base	
Portfolio	£m	%
Programmes	£70.15	88%
Operations	£9.89	12%
	£80.04	

1.5 Splitting the budget in this manner encourages cost transparency and oversight by grouping the larger scale and more sensitive programme activity apart from the smaller and more stable patterns of expenditure in the operations areas.

- 1.6 In this context, it was notable that the majority of TfN's opening budget was centred on its programmes of activity. These programmes are:
 - a) The Integrated & Smart Ticketing programme (IST);
 - b) The Northern Powerhouse Rail programme (NPR); and,
 - c) The Major Roads Network (MRN) programme.



- 1.7 Together, the programme areas accounted for 88% of the adopted base budget, but also most of the risk.
- 1.8 Expenditure profiles for the activity were based on assumptions often influenced by external factors, such as the performance of delivery partners and the pace of progress through funding approval gateways. In the case of the IST programme, profiles also included amounts setaside as contingency reflecting the innovative nature of the activity in line with the requirements of Treasury Guidance on capital programmes.
- The opening base budget was funded from a variety of forecast in-year grant to be received from the Department for Transport, and the use of core-grant reserves accrued from prior-year underspend. The use of reserves in this manner forms part of TfN's prudent reserve strategy that was adopted alongside the budget.
- 1.10 The following chart shows the sources of funding for the base budget:



Year-to-Date Budget Adjustments

- Since the adoption of the base budget at the inaugural TfN meeting on 5th April, a number of adjustments have been made to reflect new operating realities. These adjustments ensure that the budget continues to be aligned to delivery profiles, and were agreed as part of the Revision 1 exercise:
 - a) Budget virements (net-nil movements) were processed over quarter 1 to reflect changes to responsibilities for certain activity;
 - b) Budget variations (changes to the budget envelope) were considered at quarter 1 to reflect the final outturn position of financial year 2017/18, primarily through the adoption into the budget of slipped prior-year activity;
 - c) A number of new grants were awarded to TfN over the first two quarters; and,
 - d) A major budget adjustment exercise was undertaken at the end of quarter 1 (Revision 1) to realign the budget to the latest delivery profiles.

Revision 1 Budget Adjustments

- 2.1 After the first three months of the year, Transport for the North conducted its first iterative budget adjustment exercise.
- This exercise was designed to realign the budget to the most recent delivery profiles and take account of budget performance over that

- first quarter. Adjustments were also made for new grants adopted, and internal virements that did not change the organisation's budgetary envelope.
- 2.3 Such exercises are common to most organisations and reflect both the need for the budget to reflect the organisation's activity and the reality that plans do change as activity progresses.
- 2.4 The Revision 1 exercise was notable for a major adjustment to the forecast level of expenditure for the year.
- 2.5 The revised budget removed £23.51m of expenditure, principally from within the programme areas, reducing the organisation's expenditure by 29%:

	Revised Base Budget*	Revision 1	Variance	Variance
Portfolio	£m	£m	£m	%
Programmes	£70.17	£46.70	£23.47	33%
Operations	£9.86	£9.83	£0.03	0%
	£80.03	£56.53	£23.51	29%

^{*}after virements

Of this £23.51m reduction, £22.78m or 97% of the variance related to the IST programme, exacerbated by £1.06m of planned underspend within the NPR programme:

	Revised Base Budget	Revision 1	Variance	Variance
Programmes	£m	£m	£m	%
Northern Powerhouse Rail	£18.92	£17.85	£1.06	6%
Integrated & Smart Ticketing	£48.61	£25.83	£22.78	47%
Major Roads	£2.65	£3.01	-£0.37	-14%
	£70.17	£46.70	£23.47	33%

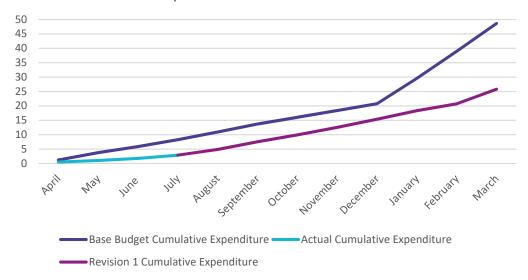
- 2.7 Variations on the NPR programme largely reflected the decision to accelerate activity planned for quarter 1 of financial year 2018/19 into quarter 4 of financial year 2017/18 to support the timely delivery of the NPR SOBC. This decision meant that more expenditure was incurred in the prior financial year than initially planned. Overall, this has been offset by the resulting underspend that occurred in quarter 1 when that work was originally planned to be undertaken.
- 2.8 Variations on the IST programme represented three principal changes:

- 1. The addition of slipped activity from the prior financial year into the Phase 1 ITSO on Rail budget (£1.72m);
- 2. The removal of contingency and optimism bias in the Phase 2 budget reflecting the successful progression of that project; and,
- 3. The delays to the passage of the Phase 3 ABBOT project through government's OBC gateway approval process, which affected development profiles and pushed £20.99m of capital development costs into the following financial year.

	Base	Revision 1	Variance	Variance
	£m	£m	£m	%
Phase 1	£13.21	£14.10	-£0.89	-7%
Phase 2	£4.04	£1.73	£2.31	57%
Phase 3	£30.11	£9.12	£20.99	70%
Programme Costs	£1.25	£0.88	£0.37	30%
	£48.61	£25.83	£22.78	47%

- 2.9 Cumulatively, these movements represented a 47% variance to the opening IST budget. This was a material variation to both the IST programme budget, and the Transport for the North budget as a whole.
- 2.10 Such movements reflect how sensitive the IST programme is to specific events such as the passage through gateways and the reliance on external partners for contracting and procurement. These factors make programme management challenging, with associated impacts on budgeting.
- 2.11 At Revision 1 it was felt that the new expenditure profiles for the IST programme were achievable if the delivery plan ran to course, with most of the more challenging expenditure targets around quarter 4 removed from the budget:

IST Expenditure Profiles at Revision 1



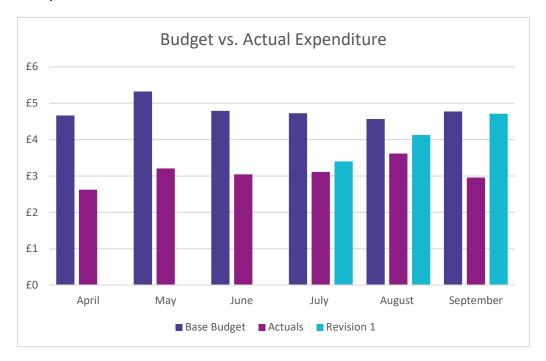
- 2.12 However, the Revision 1 budget report did highlight the ongoing risk around forecast capital expenditure of platform validators, and budgeted contingency earmarked for that activity. The report noted that there was limited flexibility to absorb slippage on this element of the project without costs slipping entirely out of the financial-year.
- 2.13 The movements also reflect how sensitive Transport for the North's overall budget position is to the performance of individual programme areas.
- 2.14 Conversely, at Revision 1, the operational areas that comprise the back, middle, and front office support teams of the organisation were largely forecasting to end the year on-budget:

	Revised Base Budget	Revision 1	Variance	Variance
Operational Areas	£m	£m	£m	%
Leadership	£0.34	£0.34	£0.00	0%
Finance	£0.87	£0.88	£0.00	-1%
Business Capabilities	£3.85	£3.66	£0.19	5%
Programme Management				
Office	£0.51	£0.49	£0.01	3%
Strategy & Policy	£2.71	£2.65	£0.06	2%
Rail North	£1.58	£1.80	-£0.22	-14%
	£9.86	£9.83	£0.03	0%

- 2.15 This position reflects the more stable and predictable expenditure profiles within the support teams, and the ability to flex budgets to react to issues.
- 2.16 The latter point is reflected through the decision to reallocate resource from other areas to support Transport for the North's response to the rail timetabling issues that arose during the early summer.
- 2.17 To enable this response, Transport for the North redeployed core grant resource to match a discrete grant of £0.12m received from the Department. This resource allowed the Rail North team to secure additional skills and capacity.

Financial Performance in Periods 1-6

- Over the first six months of the new financial year Transport for the North underspent against the Revision 1 budget forecasts by £2.56m (12%), and the original budget by £10.27m (36%).
- The following graphic highlights that over the course of the year, expenditure has fallen short of the opening and revised budget in every month:

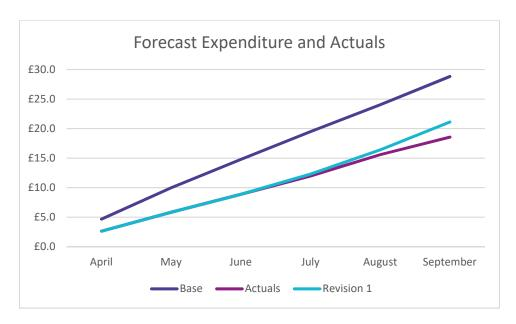


This underspend principally arose in the programme areas (88%), but was exacerbated by underspend in the operational areas (12%) where planned professional services commissions slipped:

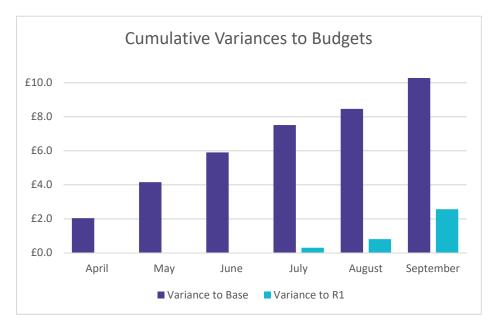
	Base Budget £m	Actuals £m	Variance £m	Variance %
Programmes	£23.67	£14.69	£8.99	38%
Operations	£5.15	£3.87	£1.28	25%
	£28.82	£18.56	£10.27	36%



3.4 The following graph highlights that the opening budget quickly diverged from actual expenditure as the reality of the Phase 3 delivery profiles became apparent. Recognising this, officers took the first available opportunity at Revision 1 to adjust the budget to the lower levels of expenditure now expected. Adopting this revised budget has reduced, but not eliminated underspends:



- This picture reflects the assumption that Phase 3 of the IST programme would be in its development stage by quarter 1, having passed its gateway in quarter 4 2017/18, and Phase 1 of the programme would be further into its delivery phase.
- The impact of these two issues on initial forecasts contributed to a c. £2m per month underspend over quarter 1. The Revision 1 budget was adjusted to reflect this:



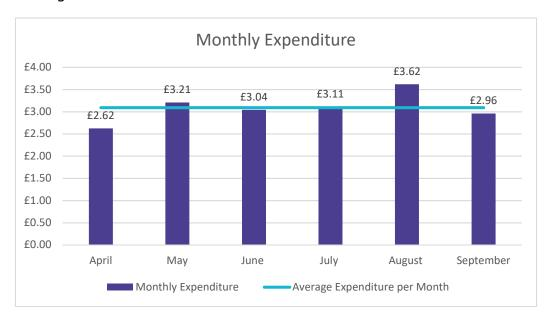
3.7 Expenditure in the year-to-date highlights that TfN is principally a commissioning body, with the majority of expenditure grouped around the provision of expert third-party professional services for studies and

- policy support (£9.62m) and the necessary people costs required to deliver the programmes and maintain organisational infrastructure (£4.02m).
- 3.8 As Transport for the North cannot recover the VAT charged on goods and services, irrecoverable VAT costs also make up a significant amount of the organisation's expenditure (13%). Those VAT costs are variable to other items of expenditure, such that when taxable items of expenditure underspend the associated VAT costs are also not incurred.
- 3.9 As noted above, variance analysis by cost-type highlights that the major movements have been within the programme areas, and in particular around forecast capital expenditure in support of the IST programme where expenditure is £7.81m or 81% behind the base budget.
- 3.10 Capital expenditure underspend precipitates a further £1.56m of VAT underspend. This is further exacerbated by material underspends on professional services.
- 3.11 Professional services underspends do, in part, correlate to an increase in people costs. Against the base budget, actual expenditure of people costs is running ahead by £0.39m. This principally reflects a change to the IST delivery model, and in particular the planned decision to move away from large, expensive consultancy contracts to more bespoke and often more cost-efficient agency and contractor arrangements. The Professional Service line in the table below includes the Network Rail contract for the delivery of development services for the NPR programme.

Expenditure Type	Base Budget £m	Actuals £m	Variance £m	Variance %
Professional Services	£10.16	£9.62	£0.53	5%
Capital	£9.60	£1.79	£7.81	81%
Irrecoverable VAT	£4.53	£2.47	£2.06	45%
People	£3.63	£4.02	-£0.39	-11%
Stakeholder Engagement	£0.28	£0.12	£0.16	58%
ICT	£0.27	£0.15	£0.12	44%
Premises	£0.18	£0.17	£0.01	7%
Travel	£0.10	£0.10	£0.01	6%
Consumables	£0.06	£0.11	-£0.05	-88%
Insurance	£0.02	£0.01	£0.01	39%
Communications	£0.01	£0.01	£0.00	-5%

Banking Costs	£0.01	£0.00	£0.01	90%
	£28.82	£18.56	£10.27	36%

Over the first six months TfN's average monthly expenditure has averaged c. £3m:



3.13 This value is around £1.8m short of the monthly run-rate required to meet the base budget forecasts.

Programme Areas Performance in Periods 1-6

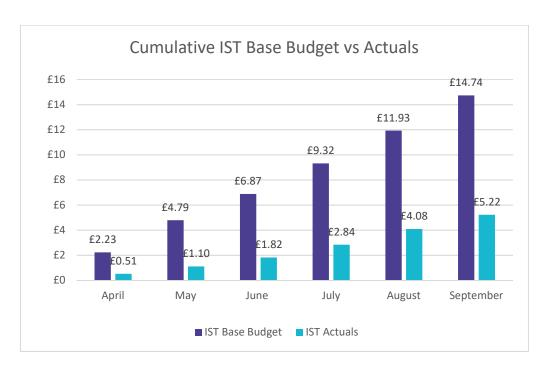
Programme area underspend of £8.99m represents a net figure with underspend in the IST and Major Roads areas offsetting an acceleration of costs and activity ahead of budget in the NPR programme:

	Base	Actuals	Variance	Variance
Programmes	£m	£m	£m	%
Northern				
Powerhouse Rail	£7.44	£8.07	-£0.63	-8%
Integrated &				
Smart Ticketing	£14.74	£5.22	£9.52	65%
Major Roads	£1.49	£1.39	£0.10	7%
	£23.67	£14.69	£8.99	38%

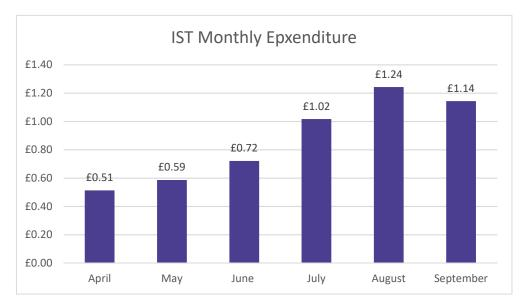
Integrated and Smart Ticketing

- 3.15 Underspend in the IST programme principally relates to the Phase 1 ITSO on Rail project and continues a trend seen in the previous year, as delays to the conclusion of contracting arrangements with train operating companies (TOCs) impacted on delivery timescales.
- 3.16 At Revision 1 it was assumed that with those issues now resolved, costs would accelerate as the TOCs concluded their procurement activity. However, technical issues and delayed TOC procurement have impacted on expenditure on the purchase of platform validators and ticket vending machines, placing Phase 1 further behind budget.
- 3.17 Phase 1 underspends have been exacerbated by underspends across the entire IST programme, with slippage on Phase 2 and Phase 3 as both phases continue their progress through government's gateway approval processes before entering into the delivery phase:

	Budget £m	Actual £m	Variance £m
Phase 1	£6.70	£2.04	£4.67
Phase 2	£2.39	£0.47	£1.92
Phase 3	£4.98	£2.47	£2.51
Programme Costs	£0.67	£0.25	£0.42
	£14.74	£5.22	£9.52



3.18 Despite the prevailing narrative of underspends, IST programme expenditure has increased on a month-by-month basis, only falling short in September when a material capital grant to a TOC did not proceed in the planned timeframe.

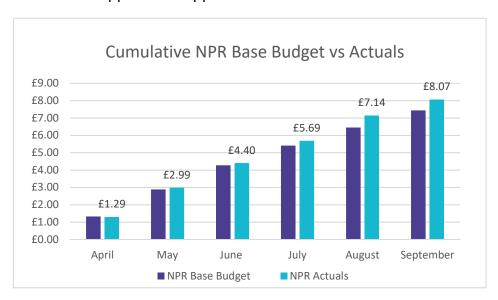


Northern Powerhouse Rail (NPR)

3.19 The Northern Powerhouse Rail programme continues to proceed towards the submission of the SOBC document to the Department for

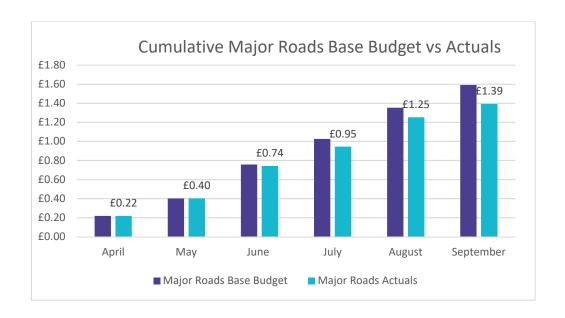
Transport at the end of 2018. The programme has spent ahead of budget over the first six months of the year (£0.63m).

This acceleration of costs on the Network Rail contract has been tolerated in support of the SOBC delivery. The arrangements for the drawdown of Transport Development Fund grant to resource this activity, as agreed previously with the Department, are sufficiently flexible to support this approach.



Major Roads

- 3.21 The Major Roads area saw a £0.10m underspend for the first six months of the year representing a marginal movement of c. 7% of its budgeted expenditure. This underspend was principally due to slippage in professional service costs incurred in support of the Strategic Development Corridor (SDC) studies.
- 3.22 Major Roads slippage is itself largely due to the delays in the release of the required modelling / data analytics. The risks to the delivery timetable, and contractual issues are dealt with as part of the proposed budget Revision 2.



Periods 1-6 Operations Area Performance

- 3.23 The base budget for the operational areas was set at £5.15m for the first six months of the year. At Revision 1, a material amendment was made to this forecast expenditure profile, with £0.85m of expenditure being moved out into future periods. This was marginally offset by the addition of £0.14m net new Rail North expenditure, representing TfN's response to the Arriva Rail North recovery plan following the summer timetabling issues.
- This decision to slip activity out of the first six months of the year was principally made to reflect a more realistic timeline for the procurement of new basic organisational contracts (ICT, legal, HR), and the need to commission a raft of new professional service engagements within the Strategy and Policy area.
- 3.25 At Revision 2 the operational areas have fallen behind the base budget by £1.28m and fell behind the Revision 1 budget by £0.57m.
- 3.26 Against both the opening budget and the Revision 1 budget, underspend was largely concentrated in the Strategy & Policy area (£0.78m/£0.27m) and the Business Capabilities area (£0.34m/£0.14m):

Operations	Base £m	Revision 1 £m	Actuals £m	Variance to Base £m	Variance to R1 £m
Leadership	£0.15	£0.15	£0.15	£0.00	£0.00

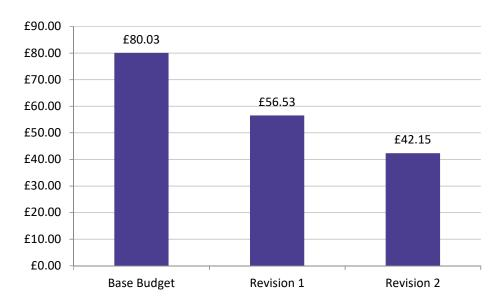
Finance	£0.44	£0.42	£0.39	£0.05	£0.03
Business					
Capabilities	£1.93	£1.73	£1.59	£0.34	£0.14
Programme					
Management Office	£0.32	£0.19	£0.15	£0.17	£0.04
Strategy & Policy	£1.50	£1.00	£0.73	£0.78	£0.27
Rail North	£0.82	£0.96	£0.87	-£0.05	£0.09
	£5.15	£4.44	£3.87	£1.28	£0.57

- 3.27 A number of year-to-date savings have arisen in the Strategy & Policy area around modelling and economic appraisal professional services support, where contracts have been awarded for less than the budget estimate. In addition to these savings, expenditure has been reduced as a result of staffing savings due to recruitment delays, and slippage in a number of other modelling studies that have not run to the forecast pace.
- 3.28 Underspend in the Business Capabilities directorate represents underspends across a number of different activity heads. Principally, expenditure in the ICT business area was below budget due to lower than expected costs associated with the implementation of the new back-office systems, and delays to the conclusion of an outsourced ICT systems support contract.
- This was exacerbated by lower than forecast expenditure in the Corporate Communications and Stakeholder Engagement team area (£0.09m), and lower than forecast expenditure in the Programme Management Office as the implementation of a PPMS system was deferred.
- 3.30 Underspend of £0.09m was also incurred in the Rail North teams. This issue is largely driven by the teams' reaction to the summer timetabling issues, as focus was firmly on the recovery plan.
- 3.31 Variances in the operational areas are not unexpected at this stage of TfN's organisational life. As systems and processes are embedded, and contracts for services adopted, it is expected that cost profiles will settle down into more predictable expenditure patterns.

4.0 Proposed Budget to be Adopted as Revision 2

Summary Proposals

- 4.1 Taking account of the changes to the base budget assumptions discussed; performance over the first half of the year; and the latest delivery plans from the programme teams; it is proposed that a new budget be adopted for the residual 6 months of the financial year. This would be named the 'Revision 2' budget.
- 4.2 This budget will be better aligned to the latest cost profiling and delivery timetables available to the organisation and will, therefore, afford better transparency over financial activity.
- 4.3 It is proposed that a revised budget to the value of £42.15m be adopted. This represents a £37.88m, or 47%, reduction on the opening base budget, and a £14.38m (25%) variance on the Revision 1 budget:



Reflecting the known scale and sensitivity of the programme areas, the Revision 2 budget reduces programme expenditure by a net £37.36m to £32.81m for the year. The Revision 2 budget assumes that expenditure within the operational areas will now underspend by c. £0.53m as planned professional services commissions begin to slip out of the financial year:

			Var.	Var		
			Base-	Base-	Var.	Var R1-
Base	Rev. 1	Rev. 2	R2	R2	R1-R2	R2

Portfolio	£m	£m	£m	£m	%	£m	%
Programmes	£70.17	£46.70	£32.81	£37.36	53%	£13.89	30%
Operations	£9.86	£9.83	£9.34	£0.53	5%	£0.49	5%
	£80.03	£56.53	£42.15	£37.88	47%	£14.38	34%

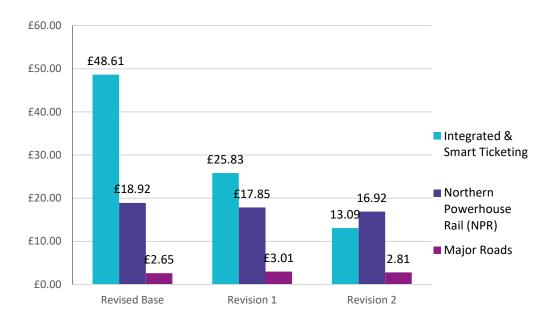
4.5 The following table highlights the movements on the portfolios between the base budget and the Revision 2 proposals, and in particular the major variations on forecast programme area expenditure:



- 4.6 Programme expenditure variances principally centre on the IST programme, principally reductions in the forecast Phase 3 Accounts Based Back-Office expenditure when considering against the base budget, and Phase 1 when considering variances to the Revision 1 budget.
- 4.7 These issues are compounded by reductions in the in-year NPR programme due to accelerated activity in the prior-year, and savings with regard to the cost of required work in the rest of this financial year.
- 4.8 Activity in the Major Roads area is forecast to exceed the opening budget but be below the Revision 1 budget. This reflects the absorption of slippage from the prior year that was added at Revision 1, but now the forecast slippage of a number of studies into 2019/20.
- 4.9 Programme area expenditure is now forecast as follows:

Programmes	Base £m	Rev. 1 £m	Rev. 2 £m	Var. B- R2 £m	Var. B- R2 %	Var. R1-R2 £m	Var. R1-R2 %
Northern							
Powerhouse							
Rail (NPR)	£18.92	£17.85	16.92	£2.00	11%	£0.94	5%
Integrated &							
Smart Ticketing	£48.61	£25.83	13.09	£35.52	73%	£12.74	49%
Major Roads	£2.65	£3.01	2.81	-£0.16	-6%	£0.21	7%
	£70.17	£46.70	£15.90	£54.27	77%	£13.88	30%

4.10 The following table highlights the material movements on the individual programme areas - notably the IST programme - between base budget and the current Revision 2 proposals:



- 4.11 Operational activity is now expected to underspend against both the opening budget and the Revision 1 budget.
- 4.12 Operational area expenditure is now forecast as follows:

	Base	Rev. 1	Rev. 2	Var. B-R2	Var R1- R2	Var R1- R2
Operations	£m	£m	£m	£m	£m	%
Leadership	£0.34	£0.34	£0.28	£0.06	£0.06	18%
Finance	£0.87	£0.88	£0.97	-£0.10	-£0.09	-10%
Business						
Capabilities	£3.85	£3.66	£3.73	£0.12	-£0.07	-2%

Programme						
Management						
Office	£0.51	£0.49	£0.36	£0.15	£0.14	28%
Strategy &						
Policy	£2.71	£2.65	£1.96	£0.75	£0.69	26%
Rail North	£1.58	£1.80	£2.04	-£0.46	-£0.24	-13%
	£9.86	£9.83	£9.34	£0.53	£0.49	

- 4.13 The prominent changes on Revision 1 principally relate to:
 - The forecast slippage of a material number of planned studies to be undertaken by the Transport Analytics Modelling and Economics (TAME) function, along with savings and other deferments within the Strategy and Policy directorate (£0.75m); and.
 - The forecast requirement to supplement the existing Rail North response to the Arriva Rail North recovery plan over and above the resource allocated at Revision 1 (£0.24m).
- 4.14 It is important to note that within these underspends there are two principal drivers:
 - Slippage of activity; and,
 - Savings.
- 4.15 Savings are generated from either completing activity in a more costefficient manner than initially forecast or by removing the need for a budgeted expenditure item in part or in its entirety.
- 4.16 Savings generated in this manner are available for redeployment, but such redeployment is often contingent on the grant conditions and restrictions made upon its award.
- 4.17 Slippage simply reflects timing differences around the completion of activity. When activity is either delayed, deferred, or re-profiled, expenditure profiles must be realigned with it.
- 4.18 Whilst slippage does create in-period underspends, the resource is still ultimately required and cannot be redeployed to other activity.

The following table highlights that the significant majority of underspend identified at Revision 2 is classified as slippage and is therefore a timing issue. The table further highlights that savings that have been generated within the operational areas have been

redeployed in their entirety to support the Rail North resource requirements:

		Base £m	Rev. 1 £m	Rev. 2 £m	Var. £m	Net Save. £m	Slipp. £m
Sea	IST	£48.61	£25.83	£13.09	£12.74	£2.35	£10.39
Programmes	NPR	£18.92	£17.85	£16.92	£0.94	£0.94	£0.00
<u>Ф</u>	Major Roads	£2.65	£3.01	£2.81	£0.21	£0.01	£0.20
Operations	Operations	£9.86	£9.83	£9.34	£0.49	-£0.03	£0.52
		£80.04	£56.53	£42.15	£14.37	£3.26	£11.12

4.19 It is proposed that the Revision 2 activity be funded in line with the original base budget, through a mixture of in-year grant and broughtforward core grant reserve:

	£m	£m
Total Expenditure		£42.15
Resourced from:		
In-Year Grants		
Core Revenue Grant	£10.00	
Transport Development Fund - Roads	£0.12	
Transport Development Fund - Rail	£16.12	
Integrated & Smart Ticketing - Capital	£8.98	
Integrated & Smart Ticketing - Revenue	£0.80	
Rail North Grant & Contributions	£1.07	
		£37.09
Deficit to be Resourced from Reserves		£5.06
Reserves		
Draw on Core Revenue Grant Reserve		£1.75
Draw on IST Capital Grant Unapplied		£3.31
		£5.06

4.20 Of note is the lower than forecast requirement to draw upon core grant reserve. This draw was forecast in the base budget to be £2.52m for the year, but as activity slips out of this financial year to the next that requirement recedes. Grant will be held in reserve to resource the slipped activity as it is required.

4.21 The proposed funding drawdown has changed against the base budget to reflect the reduced need for in-year grant; the new grant made available for discrete activity; and the lower need for additional core grant reserve drawdown:

		Base	Rev. 2	Variance	Variance
Fund		£m	£m	£m	%
Core Revenue Grant	Unrestricted	£12.52	£11.75	£0.77	6%
Transport Development					
Fund - Roads	Restricted	£0.00	£0.12	-£0.12	-
Transport Development					
Fund - Rail	Restricted	£17.94	£16.12	£1.82	10%
Integrated & Smart					
Ticketing - Capital	Restricted	£47.36	£12.29	£35.07	74%
Integrated & Smart					
Ticketing - Revenue	Restricted	£1.25	£0.80	£0.45	36%
Rail North Grant &					
Contributions	Restricted	£0.96	£1.07	-£0.11	-11%
		£80.03	£42.15	£37.88	47%

4.22 The Department for Transport is the principal funder of Transport for the North's activity. We therefore meet quarterly with the Department's Sponsorship team and the finance teams responsible for the grants to ensure clear visibility of expenditure and funding requirements between the department and Transport for the North.

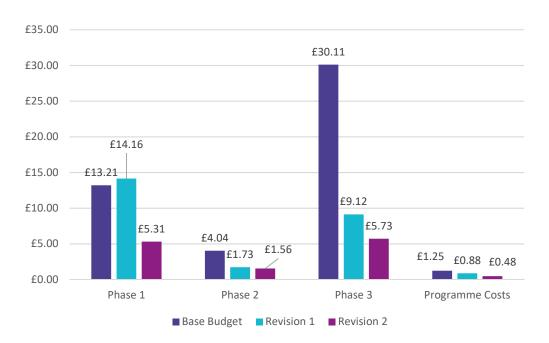
Revision 2 - Programme Area Activity

Integrated & Smart Ticketing

- 4.23 The principal change at Revision 2 relates to the further material reductions in forecast IST programme expenditure.
- 4.24 At Revision 1 the IST programme budget was reduced by £22.72m. This mainly related to the removal of contingency and optimism bias on Phase 2, and the significant re-profiling exercise undertaken on Phase 3.
- The Revision 2 proposals reduce the IST programme budget by a further £12.81m to leave the programme with forecast full year expenditure of £13.08m. The significant variations at Revision 2 reflect a major adjustment to the Phase 1 profiles, and a further adjustment to Phase 3 profiles:

	Base	Rev. 1	Rev. 2	Var. B-R2	Var. R1-R2
Variance to Base	£m	£m	£m	£m	£m
Phase 1	£13.21	£14.16	£5.31	£7.90	£8.85
Phase 2	£4.04	£1.73	£1.56	£2.48	£0.17
Phase 3	£30.11	£9.12	£5.73	£24.38	£3.39
Programme Costs	£1.25	£0.88	£0.48	£0.77	£0.40
	£48.61	£25.89	£13.08	£35.53	£12.81

4.26 The following graphic highlights the material movements across all three of the IST Phases between the base budget and the proposals at Revision 2:



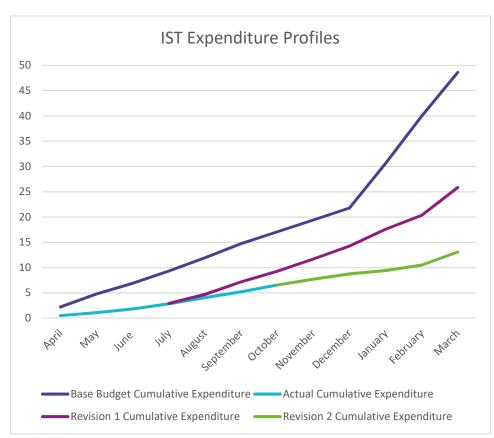
4.27 The following table identifies the delta between the opening budgets and the proposals at Revision 2:

	P1	P2	Р3	Programme
	£m	£m	£m	£m
Base Budget	£13.21	£4.04	£30.11	£1.25
+ Virements	£0.00	£0.00	£0.00	£0.00
+ Prior Year Slippage	£1.72	£0.00	£0.00	£0.00
- In-year Slippage and Savings	£9.62	£2.48	£24.38	£0.77
= Revision 2 Budget	£5.31	£1.56	£5.73	£0.48

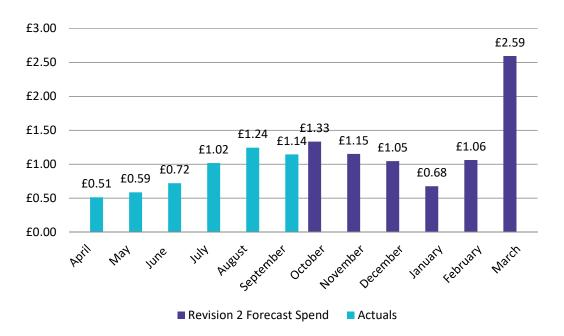
4.28 The material slippage on Phase 3 reflects the known and previously reported delays to the project securing passage through the

- Department for Transport's OBC gateway, and knock-on delays to procurement of Phase 3 and the submission of a full business case.
- These delays rendered the base budget expenditure profiles out-of-date, with significant amounts of expenditure previously planned for quarter 4 financial year 2018/19 being pushed into financial year 2019/20. At Revision 2, a further adjustment has been made to that adopted at Revision 1 which effectively moves the bulk of all ABBOT capital development costs out of financial year 2018/19.
- 4.30 Phase 1 forecast expenditure has been significantly reduced at Revision 2 having been increased at Revision 1. The Revision 1 increase reflected the need to absorb brought forward slipped activity from 2017/18, but since that point it has become apparent that TOC procurement processes will afford only limited time to accommodate expenditure on platform validator machines in quarter 4 and will not provide clarity at this stage on the need for contingency associated with those purchases.
- 4.31 The Revision 1 budget flagged this issue, and the requirement for the contingency attached to this procurement exercise, as a material risk:
 - 'It should be noted, however, that these expenditure profiles retain contingency to the value of £3.72m relating to Phase 1 procurement. The requirement for this resource to be deployed will become clearer as the year progresses. Should the contingency not be required this will be of benefit to the project and the public purse, however it will result in increased underspend against the budget.
- 4.32 Based upon the latest profiles provided by the programme teams, only one TOC will be in receipt of grant for platform validator purchases in this financial year and only at 20% of the full cost of procurement and implementation. It is now expected that the residual costs will fall into financial year 2019/20.
- 4.33 As at the time of writing the procurement processes for these purchases were still underway, and therefore a clearer view on the requirement for contingency was not available. This issue will be picked up in the business planning process for financial year 2019/20.
- 4.34 Timing issues around the implementation of platform validators do not impact on the intention to 'go-live' on ITSO on Rail by December 2018. It is still expected that the programme will achieve this milestone.

- 4.35 An element of Phase 1 underspend has also accrued due to the treatment of VAT costs on the award of grants to the TOCs. VAT has been budgeted on all IST activity (barring staffing costs) to reflect Transport for the North's inability to recover VAT costs.
- 4.36 However, due to the nature of the Phase 1 contracting with TOCs via franchise side-agreements, Transport for the North is transacting with each TOC via grant awards. Grant awards fall outside-the-scope of VAT, and so do not attract irrecoverable VAT costs.
- 4.37 This factor returns a 'saving' to the IST programme, with resource earmarked for VAT available for redeployment. Government and the public-purse are not disadvantaged as there is no net impact of this approach to HMRC.
- 4.38 The following graphic highlights that the significant increase in the pace of expenditure forecast for Quarter 4 in the opening base budget has now been reduced, whilst the less pronounced up-tick in quarter 4 costs seen in the Revision 1 budget has also been largely smoothed as further adjustments to Phase 3 activity were made:



4.39 The proposed expenditure profiles as at Revision 2 assume a permonth average expenditure rate of £1.31m. The following profile highlights that in most months expenditure will be at or less than the monthly average in the year-to-date, followed by one larger month in March:



- 4.40 Expenditure in the final month of the year relates to a number of forecast grant awards to TOCs in Phase 1, and commissions currently under tender in Phase 2.
- 4.41 Risk remains that small variations could move these costs out of March and into the new financial year. This issue will be monitored and reported on at Revision 3 in the new calendar year.
- 4.42 TfN has ensured the Department for Transport remain informed of the sensitivity around this programme, including the impact on likely funding requirements in future years, supporting the Department in its cash and budget management.

Northern Powerhouse Rail (NPR)

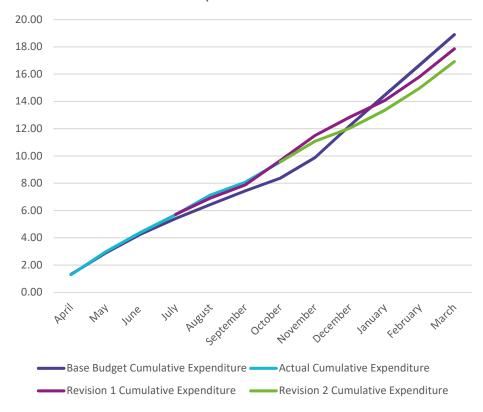
4.43 The Revision 2 budget reduces forecast NPR expenditure by £2.00m against the base budget and £0.94m against the Revision 1 budget.

	Revised Base	Rev.1	Rev.2	Var. B-R2	Var. R1-R2
Programme	£m	£m	£m	£m	%
NPR	£18.92	£17.85	£16.92	£2.00	£0.94

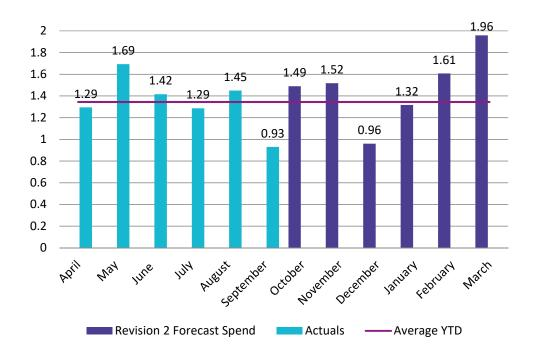
Variances reflect a number of issues, notably:

- a) The removal of £0.25m of forecast expenditure associated with HS2 consultation activity (£0.30m after VAT);
- b) The removal of £0.63m (£0.76m after VAT) of Network Rail contract costs from this financial year; and,
- c) Lower than forecast costs for the completion of Pre-Sequence 4 sift activity.
- 4.44 The second issue reflects that the activity associated with this cost was accelerated into Quarter 4 of the prior year in support of the timely delivery of the NPR strategic outline business case.
- 4.45 Of this forecast NPR expenditure, Transport for the North contributes a core grant allocation of £0.8m with the balance (£16.12m) coming from Transport Development Fund (TDF) grant.
- 4.46 This financial year, the Department has made £20m of TDF available to NPR in cash terms. As the NPR programme only has an in-year requirement of £16.12m, and a need to back-fund prior-year accelerated activity of £0.36m, a balance of £3.5m remains on the TDF allocation.
- 4.47 In collaboration with the Department and partners through the NPR Programme Board, a decision has been taken to by DfT and TfN to release the headroom to allow HS2 to conduct HS2/NPR touch-point studies.
- 4.48 These studies will complement NPR development and represent a sound use of resources that would otherwise be lost to the North.
- 4.49 Revised expenditure profiles for the programme highlights that though expenditure has run ahead of the base budget and marginally ahead of the Revision 1 budget over the last quarter, it will begin to fall behind over the final two quarters of the year:

NPR Expenditure Profiles



- 4.50 This position reflects both the acceleration of activity into earlier parts of the year in support of the timely delivery of the NPR SOBC and the lower than forecast costs of the Pre-Sequence 4 sift activity.
- 4.51 The following table shows the monthly expenditure profiles overlayed onto the average year-to-date monthly expenditure:



- 4.52 The expenditure profiles reflect the rise and fall of the major Network Rail contracts, with the ramp up to the end of the year reflecting the post SOBC submission acceleration towards Sequence 4 works.
- 4.53 Performance over the year-to-date and in the prior financial year gives Transport for the North confidence that these expenditure profiles are achievable. It is noteworthy, however, than £0.3m of contingency remains in March's expenditure profile. This element is retained to give the programme team flexibility to react to opportunities or risks that may arise.

Major Roads Programme

4.54 The Major Roads programme's cost-base is centred around the delivery of the Strategic Development Corridor studies. The budget adjusted for Revision 1 shows an increase in expenditure of £0.16m over the base budget, but a reduction on the Revision budget of £0.21m.

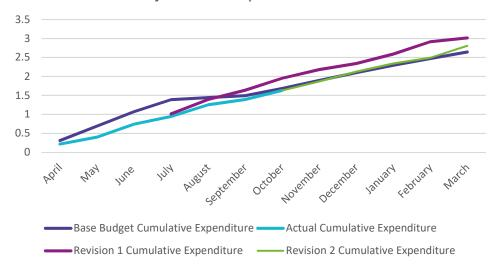
	Base	Rev.1	Rev.2	Var. B-R2	Var. R1-R2
Programmes	£m	£m	£m	£m	%
Major Roads	£2.65	£3.01	£2.81	-£0.16	£0.21

4.54 This position reflects a number of movements, including the addition of new grant and the accommodation of prior-year slippage:

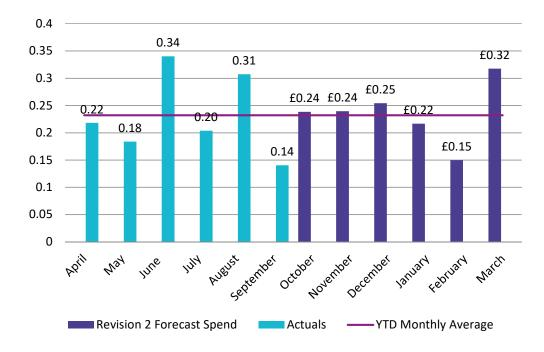
	Major Roads £m
Base Budget	£2.65
+ Virements	£0.00
+ Prior Year Slippage	£0.23
+ New Grant Award	£0.12
- Slippage	£0.19
= Revision 2 Budget	£2.81

- 4.55 New grant was awarded from the Highways Agency for a Trans-Pennine Tunnel modelling related study in year, but this is offset by forecast slippage.
- 4.56 Slippage has largely arisen due to delays in the provision of data analytics required to support the Strategic Development Corridor studies. Without key data-sets, these studies cannot progress, which has led to the loss of time and the risk that suppliers are unable to deliver within agreed budgets.
- 4.57 This situation is being actively managed by officers, and budgetary provision has been taken with the Major Roads budget area to support any claim that is made against the organisation.
- 4.58 The following graphic highlights that although expenditure has fallen behind budget over the year-to-date, it is now expected to climb ahead of the base budget over Quarter 2 as costs catch up to profile and then accelerate beyond:

Major Roads Expenditure Profile



4.59 The following table shows that a forecast monthly run-rate to the end of the financial year of £0.24m is achievable in the context of the year-to-date monthly expenditure of £0.23m:



Core Operations

4.60 The core operations area is forecast to underspend against the base budget by £0.55m, and against the Revision 1 budget by £0.49m:

Operations	Base £m	Rev. 1 £m	Rev. 2 £m	Var. B-R2 £m	Var R1- R2 £m	Var R1- R2 %
Leadership	£0.29	£0.34	£0.28	£0.00	£0.06	18%
Finance	£0.87	£0.88	£0.97	-£0.10	-£0.09	-10%
Business Capabilities Programme Management	£3.82	£3.66	£3.73	£0.09	-£0.07	-2%
Office	£0.51	£0.49	£0.36	£0.15	£0.14	28%
Strategy & Policy	£2.81	£2.65	£1.96	£0.86	£0.69	26%
Rail North	£1.58	£1.80	£2.04	-£0.46	-£0.24	-24%
	£9.89	£9.83	£9.34	£0.55	£0.49	

This variance does, however, mask a number of in-year movements including: virements; the accommodation of brought forward slippage; the adoption of new grants; and, in-year underspends and cost pressures:

Operations	Base £m	Virement £m	Slippage £m	Addition. Grant £m	Net In- Year Moveme nt £m	Revision 2 £m
Leadership	£0.29	£0.06	£0.00	£0.00	-£0.06	£0.28
Finance	£0.87	£0.00	£0.00	£0.00	£0.10	£0.97
Business Capabilities Programme	£3.82	£0.03	£0.00	£0.00	-£0.12	£3.73
Manageme nt Office	£0.51	£0.00	£0.00	£0.00	-£0.15	£0.36
Strategy & Policy	£2.81	-£0.11	£0.04	£0.00	-£0.79	£1.96
Rail North	£1.58	£0.00	£0.16	£0.11	£0.19	£2.04
	£9.89	-£0.02	£0.20	£0.11	-£0.64	£9.34

4.62 The principal source of movement in-year has been around the Rail North area, where the reaction to the rail time-tabling issues were felt most keenly.

- 4.63 Rail North started the year with a cost pressure of around £0.16m on slippage brought forward from the prior year relating to professional service activity.
- This was then exacerbated by the need to resource TfN's response to the Arriva Rail North recovery plan through the acquisition of additional capacity for the team. The Department for Transport have indicated that they will release £0.11m of new grant to support this activity, with TfN meeting the balance from its core grant resource and in-year savings.
- 4.65 As part of the Revision 2 and business planning process, the Rail North team identified an ongoing need for the capacity and skills that were brought into the organisation to support the initial Transport for the North response.
- 4.66 Whilst the specific on-going requirements are being developed, a budget provision has been taken (£0.24m) through the use of underspends and deferment of other activity, noting the imperative to support this key Northern priority.
- 4.67 Since Revision 1 it has become apparent that a number of studies within the Strategy and Policy directorate will now likely slip into the new financial year. In particular, a number of proposed projects have now been cancelled with the TAME team reflecting their prioritisation of work on the delivery of the NPR SOBC and the Strategic Development Corridor studies.
- 4.68 In addition, within the Policy team savings were made on the STP consultation and in relation to further work on the Transport for the North funding framework which has been deferred awaiting the development of the Strategic Transport Plan key messages, and the development of a Transport for the North Corporate Strategic Plan.
- 4.69 Transport for the North's operational areas are predominantly funded from core grant. That core grant consists of in-year allocations and brought forward reserves. Slippage reduces the need for use of reserves in-year, though that reserve will be needed in future periods when activity does progress.

Cash Position

4.70 As at the end of Period 6, Transport for the North's cash position remained robust. Balances were principally held by TfN in its own

- right, though cash was also retained by Greater Manchester Combined Authority to allow it to discharge the obligations it entered into as TfN's financial accountable body during its pre-statutory body phase.
- 4.71 Transport for the North started the financial year with £15.39m of cash at bank. Since that point, the Department for Transport has advanced funds in relation to activity for the new financial year (£13.12m), whilst cash payments of £16.42m have been made.
- 4.72 At the close of Period 6, Transport for the North retained £12.09m cash in liquid deposit accounts, which after cash is set aside for existing obligations leaves £5.41m of uncommitted resource:

	TfN	GMCA	Total
	£m	£m	£m
Opening Cash Position	£0	15.39	15.39
Transfers	£9.45	-£9.45	£0.00
Grants Received	£13.12	£0.00	£13.12
Payments Made	-£10.66	-£5.76	-£16.42
= Closing Cash Position	£11.91	£0.18	£12.09
- Accrued Expenditure	-£6.65	-£0.03	-£6.68
= Net Available Cash	£5.26	£0.15*	£5.41

^{*}to be returned to TfN following the final settlement by GMCA of outstanding amounts incurred on behalf of TfN through its role as TfN's accountable body

4.73 This cash is earmarked to resource part of this financial year's budget and Transport for the North's target year-end cash reserve balance of no less than £3m of core grant reserve.

Grant Unapplied and Reserves

- 4.74 TfN holds unapplied grants and reserves on its balance sheet awaiting deployment.
- 4.75 These balances are held as part of TfN's adopted reserve strategy which aims to retain a core grant cash buffer against financial shock and enable the organisation to react to opportunities that may arise. As part of this strategy TfN aims to hold no less than £3m in coregrant reserve at the end of financial year 2018/19, with that value reducing down to £2m by the end of financial year 2019/20.
- 4.76 At this stage TfN is forecast to hold in excess of its target year-end core grant reserve. This is principally due to the accommodation of brought-forward slippage within the Revision 2 budget, which has

reduced the need to carry-forward 2017/18 slipped grant resource, and the addition of in-year slippage. It is anticipated that this resource will now largely be required to fund current year slippage that will fall into the next financial-year:

	Bal b/f	Expend.	Received	Required	Bal c/d
Grant & Reserves	£m	£m	£m	£m	£m
Core Revenue					
Grant Reserve	£6.16	-£11.75	£5.00	£5.00	£4.41
Transport					
Development					
Fund - Roads	£0.00	-£0.12	£0.00	£0.12	£0.00
Transport					
Development					
Fund - Rail	-£0.37	-£16.12	£7.89	£8.60	£0.00
Integrated &					
Smart Ticketing -					
Capital	£3.32	-£12.29	£5.00	£3.97	£0.00
Integrated &					
Smart Ticketing -					
Revenue	£0.00	-£0.80	£3.00	£0.00	£2.20
Rail North Grant					
& Contributions	£0.00	-£1.07	£0.12	£0.95	£0.00
	£9.11	-£42.15	£21.01	£18.64	£6.61



Item 6, Appendix 2

Subject: Mid-Year Treasury Management Strategy Update

Author: Gareth Sutton, Financial Controller

Sponsor: Iain Craven, Finance Director

Meeting Date: Thursday 6 December 2018

1. Executive Summary:

- On the 5th April 2018, Transport for the North (TfN) adopted an Annual Treasury Management Strategy (TMS).
- 1.2 That Strategy, as required by law, sets out how Transport for the North will manage the risks inherent in its cash management activity. Such activity covers the organisation's banking arrangements and its policies towards the safeguarding of its cash balances.
- 1.3 To assist with transparency and oversight, reports are presented to TfN Board throughout the year. This report represents the mid-year iteration, covering the first six-months of the year and presenting forecasts for the residual six months.
- 1.4 The report highlights the banking arrangements that TfN has put into place as a new organisation, and the steps taken to secure deposit accounts with secure financial institutions.
- 1.5 The report further highlights the cash balances held by TfN over the first six months of the year, and how those have secured in alignment with the adopted cash-management strategy.

2. Recommendation:

2.1 Note the performance against the Annual Treasury Management Strategy over the first six months of the financial year.

3. Issues:

Background

3.1 Under law, TfN is required to adopt an annual Treasury Management Strategy (TMS). The parameters within which this strategy is developed are informed by operational practicalities and statutory obligations.



- The idiosyncrasies of TfN's operating environment were set out in the TMS adopted on the 5th April. Of note, however, is TfN's inability to raise external credit through loans and simple overdrafts, and its inability to generate its own resource through levies or precepts on local tax bases.
- 3.3 Accordingly, TfN's operating environment exposes it to insolvency risk which cannot be mitigated through the normal options open to a local or combined authority: cash flow loans, and the effective underwrite which access to a local tax base provides.
- 3.4 Instead, TfN must mitigate its risk by managing its cash-flows in a particularly prudent manner. This factor promotes the dovetailing of a managed risk-culture within TfN, with a prudent reserve strategy, and an effective approach to cash-management.
- 3.5 This report provides an update on how TfN has performed over the first six months of the financial year against the cash-management strategy.

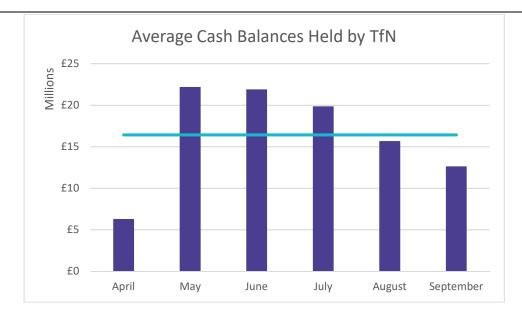
Cash Management Strategy

- 3.6 If N has adopted a cash management strategy which delivers upon the most basic requirement: that TfN will always have comfort that cash held on deposit is invested with only the most secure of counterparties and is accessible in a timely manner.
- 3.7 This approach aligns with the priorities common to public sector bodies that cash investment decisions must be made with due-regard to the following hierarchy of considerations:
 - 1. Security of the investment
 - 2. Liquidity of the investment
 - 3. Yield of the investment

Summary

- Over the first six months of the financial year, TfN has operated with an average cash balance of £16.47m.
- 3.9 Balances have followed a predictable pattern, as initial grant receipts received in April and May from the Department and GMCA (as the former accountable body for TfN funding) were used to resource in year expenditure:





- 3.10 TfN can confirm that these balances have been managed in compliance with the parameters set out within the adopted TMS.
- 3.11 As at the 30th September, TfN held deposits as follows:

	Credit Rating	Principal	Yield	
Counterparty	Fitch LT	£m	%	Liquidity
Barclays Current				
Account	Α	6.93	0.50%	Same day notice
Lloyds Monthly Bonus				
Deposit Account	A+	5.00	0.75%	Same day notice
		11.93	0.60%	

Length of Investments

- 3.12 The adopted TMS requires that individual investments will not be placed for longer than 3 months, with at least £1m always being held in same day access funds or accounts.
- 3.13 Over the first six months of the year, all investments were placed in same-day access accounts.

Counterparty Credit Ratings

- 3.14 The adopted TMS requires that TfN invest in only the most secure institutions and public bodies. TfN has adopted a parameter on this requirement, with investment-grade bodies being in receipt of at least an 'A' long-term investment grade awarded by Fitch credit-rating agency.
- 3.15 Over the first six months of the year, TfN complied with this requirement on all investments.



Country Sovereign Ratings

- 3.16 Recognising the support that individual nations and central banks offer to banking-institutions, the TMS requires that TfN not invest with counterparties from countries with a credit-rating lower than 'AA-' from Fitch.
- 3.17 Over the first six months of the year, TfN invested only with UK domiciled banks the sovereign rating for which was in excess of this requirement at 'AA'.

Investment Classes

- 3.18 The adopted TMS restricts TfN to investing through term-deposits and redeemable share purchases in same-day access AAA rated constant net-asset value money-market funds. The TMS further restricts all investments to Sterling denominated transactions.
- 3.19 Over the first six months of the year, investments were solely placed in same-day access UK bank deposit accounts.
- 3.20 Over this period, TfN has moved to create new money-market fund accounts which became available after the reporting period.

Investment Values

- 3.21 The TMS requires that TfN invest no more than £5m with any one institution or fund. The sole caveat the TMS provides to this is necessary investments with TfN's own bank and investments with DMADF.
- 3.22 Over the first six months of the year, TfN complied with this requirement. However, it should be noted that TfN regularly held balances in excess of £5m with its own bank.
- 3.23 This reflected the difficulties TfN has encountered, as a new organisation working to a new statutory design, in creating new relationships with banks and other financial institutions.
- 3.24 This issue is now largely resolved with TfN gaining access to new money-market accounts. Difficulties remain, however, with some bodies, underlining the importance of being able to deposit as necessary with TfN's own bank.

TfN's Own Bank

3.25 The TMS required that TfN acquire a banking provider with a Fitch long-term rating of at least 'A'.



- 3.26 Following a competitive tendering process, TfN appointed Barclays as its provider. Barclays' rating at appointment was 'A' and they continue to meet the requirement, with a positive outlook on their position.
- 3.27 Barclays was appointed on the strength of its proposed platform and services; its pricing structure; and its on-boarding process.
- 3.28 Over the first six months, TfN processed 348 accounts payable transactions over the Barclays banking platform to a value of £9.85m and three separate payroll runs.
- 3.29 TfN has a multitude of investment facilities available to it through its Barclays platform, but has opted to retain its cash within its interest-bearing current accounts.

Investment Expectations

- 3.30 The yield generated on investments is an ancillary concern to TfN following the security of the investment and its accessibility.
- 3.31 The adopted TMS forecast that TfN would generate immaterial returns from its cash investments. This forecast was based on an expectation that cash balances would remain relatively low, and interest-rates would remain subdued as the Bank of England base-rate rose slowly from its historic lows.
- 3.32 Over the first six months investment returns have exceeded expectations. This is principally due to higher than forecast cash balances following slippage in programme activity, and the rise in the base-rate in August.

	Part-Year Forecast	Actual
Average cash held	£4.25m	£16.47m
Average yield	0.25%	0.325%
Investment return	£10,625	£26,843

3.33 Deposit income generated has been deployed in support of emerging service priorities through the budget Revision 2 paper.

Ouarters 3 & 4 Forecasts

- 3.34 Forecasts for the remaining two quarters are shaped by both internal and external factors.
- 3.35 Internally, the pace of TfN's programmes will largely shape cash balances. The budget Revision 2 forecast now assumes full-year expenditure of £42.15m. As TfN operates to a balanced budget, this expenditure will be largely met from in-year grant (£37.09m) and brought forward grant and reserves (£5.06m).



- 3.36 TfN forecasts that it will outturn with uncommitted reserves of c. £6.61m, though the cash element of this value will depend on the scale of accruals taken at the year-end.
- 3.37 TfN is working in collaboration with Department colleagues to ensure that grant drawdowns are aligned to requirements. This iterative process ensures that the Department has regular sight of TfN's requirements to aid with its own planning and mitigates the latent risk TfN is exposed to from holding cash on deposit.
- 3.38 TfN will continue to monitor the financial markets to ensure that its Investment Strategy parameters remain appropriate. These parameters may be tested as the EU withdrawal date nears.
- 3.39 TfN has enhanced its resilience against individual counterparty failure through its access to additional money-market fund accounts, whilst a business continuity exercise is underway.
- 3.40 Recognising the potential fluctuation in investment yields that may arise from the UK's exit from the EU, forecast investment income has not been included in the budget Revision 2 estimates. Any banked income will be deployed to emerging priorities as part of the Revision 3.

4. Options Considered:

4.1 This is a compliance report for noting and does not present proposals.

5. Considerations:

This is a compliance report setting out performance against the Annual Treasury Strategy adopted in April. Considerations were presented at this stage to manage the risk inherent in cash management.

6. Preferred Option:

6.1 This is a compliance report for noting and does not present options.

7. Appendices:

7.1 None presented.



List of Background Documents

Required Considerations

Please confirm using the yes/no options whether or not the following considerations are of relevance to this report.

Equalities:

Age	Yes	No
Disability	Yes	No
Gender Reassignment	Yes	No
Pregnancy and Maternity	Yes	No
Race	Yes	No
Religion or Belief	Yes	No
Sex	Yes	No
Sexual Orientation	Yes	No

Consideration	Comment	Responsible Officer	Director
Or/Equalities	A full Impact assessment has not been carried out because it is not relevant to the report.	Gareth Sutton	Iain Craven

Environment and Sustainability

Yes	No
-----	----

Consideration	Comment	Responsible Officer	Director
Sustainability / Environment	A full impact assessment has not been carried out because it is not required.	Gareth Sutton	Iain Craven

<u>Legal</u>

Yes	No
-----	----

Consideration	Comment	Responsible Officer	Director
Legal	The legal implications have been considered	Gareth Sutton	Iain Craven



and are included in the	
report.	

Finance

Yes	No
-----	----

Consideration	Comment	Responsible Officer	Director
Finance	The financial implications have been considered and are included in the report.	Gareth Sutton	Iain Craven

Resource

Yes	No
-----	----

Consideration	Comment	Responsible Officer	Director
Resource	TfN HR Team has confirmed there are no resource implications.	Gareth Sutton	Iain Craven

<u>Risk</u>

Yes	No
-----	----

Consideration	Comment	Responsible Officer	Director
Risk	A risk assessment has been carried out and the key risks are included in the report.	Gareth Sutton	Iain Craven

Consultation

Yes	No

Consideration	Comment	Responsible Officer	Director
Consultation	A consultation has not been carried out	Gareth Sutton	Iain Craven



because it is not relevant to this report	